PT4 Pressure Transmitters Technical Data



The PT4 Pressure Transmitters convert a pressure into a linear electrical output signal. At the heart of the transmitter there is a piezo resistive chip enclosed in an oil capsule.

With even greater enhancement to the performance characteristics and a new easy to install pre-fabricated M12 cable assembly, the PT4 is the designers choice when selecting transmitters for refrigeration and air conditioning applications.

Features

- Pressure sensitive piezo-based cell with strong primary output signal for precise operation
- Sealed gauge absolute pressure reference principle provides the regulation accuracy independent from atmospheric pressure variation
- Output signal 4 to 20 mA
- Reduced Full Scale Error characteristics over the complete temperature range
- Calibrated for specific temperature and pressure ranges to fulfill application demands in air conditioning and refrigeration systems
- Easy install M12 electrical connection with pre-assembled cable assemblies available in various lengths
- · Vibration, shock and pulsation resistant
- Protection class IP 65
- Compact dimensions
- Pressure connector 7/16-20 UNF with Schrader valve opener
- Standard pressure ranges compatible with former PT3
 Emerson pressure transmitters
- CE-mark under EC EMC-Directive



PT4-xxM Pressure Transmitter PT4-Mxx Cable Assembly

Options

- Other pressure ranges and calibrations upon request and quantity
- Plug without cable upon request and quantity

Selection Chart, Pressure Transmitters

Туре	Emerson PCN	Part No.	Pressure range for signal output psi*	Output signal	Fluid temperature range	PS: Max. working pressure (psi*)	PT: Test pressure (psi*)	Burst pressure psi *	Pressure Connection
PT4-07M	097715	802 332	-12 to 102	4 4 - 00		363	399		7/16" – 20 UNF
PT4-18M	097716	802 333	0 to 261	4 to 20 mA	-58 to +275	479	522	2176	(with Schrader
PT4-30M	097728	802 334	0 to 435			479	522		valve opener)

*) Gauge/relative pressure

Selection Chart, Plug/Cable Assemblies

Туре	Emerson PCN	Part No.	Length	Weight (ounces/pcs)	Temperature range
PT4-M60	097717	804 805	6.0 m	4.9	-58 to +176°C static application -13 to +176°C mobile application

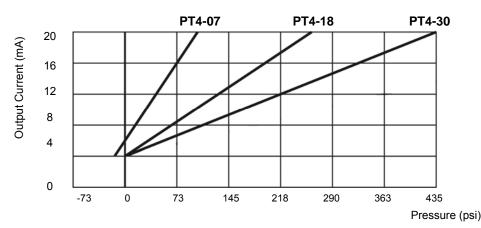
Note: Longer length of the electrical connection cable beyond 6.0m must be verified by user in term of output signal as well as EMC within installed system.



Introduction

The Emerson pressure transmitters PT4 are designed for pressure sensing and the generation of a linear electrical output signal. They are specifically aimed at applications in refrigeration and air conditioning systems. The PT4 standard 4 - 20 mA current output enables easy interfacing with most common signal processing

equipment. Various pressure ranges are available to match the operating pressures commonly encountered in refrigeration systems. The PT4 meet the requirements of the European EMC directive and are labelled with the CE-mark.

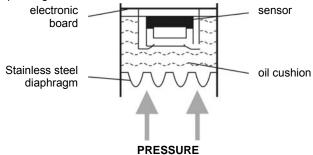


Description

The heart of the transmitter is a pressure sensitive piezo resistive cell. This is surrounded by an *oil cushion* enclosed by a stainless steel diaphragm. The integrated electronic module conditions the output of the pressure cell to produce a temperature compensated signal of 4...20 mA.

The pressure cell consists of a silicon diaphragm with strain gauges diffused into it. A particular advantage of using silicon is its good hysteresis and creeping behavior. The direct integration of the strain gauges means that no additional errors can be introduced between the location where the pressure acts and where it is measured.

Separation of the pressure sensitive element by the oil cushion protects the sensor cell against external mechanical loads such as vibrations, pressure pulsations. This ensures reliable operation and a long life-time expectation even under severe operating conditions.



The protective stainless steel diaphragm ensures compatibility with the media frequently encountered in refrigeration systems. The outside of the PT4 consists of a corrosion resistant stainless steel enclosure. It is sealed at the electrical connector socket and at the pressure connector joint. This way, the PT4 meets the requirements of IP65.

The sensor works internally as an absolute measuring device. However, it is calibrated to produce a relative output signal assuming an ambient pressure of 14.5 psi. When using PT4 in heights significantly above sea level the output signal deviation must be taken into account. i.e. at a height of 1000m the signal reads approximately 1 psi lower than the actual pressure.

Short-term protection against wrong polarity is provided by an internal diode, up to 33 Vdc for the 4...20 mA output version PT4.

PT4 is compliant with the present electromagnetic compatibility legislation and in particular with the EMC directives 89/336/EC complying with EN-61000-6-2, EN-61000-6-3, EN-61000-6-4.

Pressure transmitters PT4 with current output (two wire connection) offer the following advantages:

- More suitable for signal transmission over long distance
- Higher immunity to electro-magnetic interference
- Open circuit detection enables fail-safe operation

Cross Reference

PT4 series is a one for one replacement for Emerson transmitter series PT3.

PT3 series with 6.5 ft fixed cable	PT4 series with cable and plug assembly			
PT3-07A	PT4-07S and PT4-L30	PT4-07M and PT4-M30		
PT3-18A	PT4-18S and PT4-L30	PT4-18M and PT4-M30		
PT3-30A	PT4-30S and PT4-L30	PT4-30M and PT4-M30		

Sensor lifetime



≥ 5,000,000 cycles

Technical data

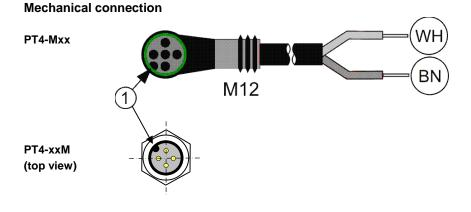
Supply voltage	
Nominal	24 Vdc
Range (polarity protected)	8 30 Vdc
Permissible noise & ripple	< 1 V _{p-p}
Influence of supply voltage	< 0.02 %FS/V
Operating current	4 to 20 mA output
	Maximum ≤ 24 mA
Load resistance	R. <u>↓ Ub - 8.0V</u>
	R _L <u>≤</u> <u>Ub - 8.0V</u> 0.02A
Mounting position	Non position sensitive
Response time	1 ms
Temperatures	
Operating ambient housing	-40 +176 °F
Medium	-58 +275 °F
Transport and storage	-40 +185 °F

PT4 -07 /-18 /-30 at full stroke at +77°F Burst pressure ≥ 2176 psi Electrical connection M12 connection to EN61076-2-101 part 2 PT4-xxM Transmitters Pre-fabricated with various PT4-Mxx Cable Assemblies cable lengths Approvals: CE marking according to PED Not allowed (SEP) CE marking according to EMC CE marked Medium compatibility HFC, HCFC, CFC not suitable for ammonia and inflammable refrigerants ! Vibration at 10 ... 2000 Hz max. 4 g Protection class IP65 (acc. to EN 60529) Materials: Housing, pressure connector Stainless steel and diaphragm with medium 1.4435 / AISI 316L contact Weight approx. 1.31 ounces (without plug and cable assembly)

Accuracy performance

Туре	Total error *	Temperature range
PT4-07M	$\leq \pm 1\%$ FS	-40 +176 °F
PT4-18M	$\leq \pm 1\%$ FS	-4 +176 °F
PT4-30M	≤ ±1% FS	32 +104 °F
	$\leq \pm 2\%$ FS	-4 +140 °F
	Typically $\leq \pm 2\%$ FS	-40 +176 °F

*) Total error includes non-linearity, hysteresis, repeatability as well as offset and span drift due to the temperature changes. Note: %FS is related to <u>P</u>ercentage of <u>F</u>ull sensor <u>S</u>cale.



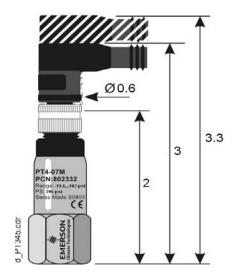
The PT4-Mxx cable assembly can only be fitted onto the PT4 Pressure Transmitter one way. Locate the corresponding lug shown as (1) opposite.

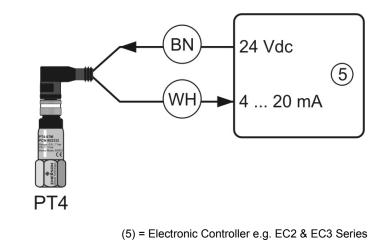


Dimensions (in)

PT4-xxM Series

PT4-xxM Series Electrical Connections





Emerson is not to be held responsible for erroneous literature regarding capacities, dimensions, applications, etc. stated herein. Products, specifications and data in this literature are subject to change without notice. The information given herein is based on technical data and tests which Emerson believes to be reliable and which are in compliance with technical knowledge of today. It is intended only for use

by persons having the appropriate technical knowledge and skills, at their own discretion and risk. Since conditions of use are outside of Emerson control we can not assume any liability for results obtained or damages occurred due to improper application. This document replaces all earlier version:



www.emersonclimate.com/flowcontrols

11911 Adie Road P.O. Box 411400 St. Louis, MO 63141 USA Final FC-TD PT4.doc CUSTOMER SERVICE (314)-569-4666